

# 84M388 - St. HOPE Leadership Academy Charter School

Family NYC School Survey 2022







## **Summary**

Topic Description	Results	Comparison	
Inclusive Leadership  Leaders at this school nurture individual agency and build collective capacity from teachers, parents, school community leaders, and students around a common vision of reform. (Element: Effective School Leadership)	95%  1 since last survey	94% District 84: MS 94% NYC DOE: MS	
Outreach to Parents  This school makes an effort to reach out to parents to engage them directly in the processes of strengthening student learning. (Element: Strong Family-Community Ties)	93%	95% District 84: MS 92% NYC DOE: MS	
Parent Involvement in School  This school creates opportunities for parents to be involved in school activities and in their child's learning. (Element: Strong Family-Community Ties)	85%	<b>89%</b> District 84: MS <b>79%</b> NYC DOE: MS	
Parent-Principal Trust  Parents feel respected and supported by school leadership and are treated as partners in educating their children. (Element: Trust)	94% ▼2 since last survey	<ul><li>95% District 84: MS</li><li>95% NYC DOE: MS</li></ul>	
Parent-Teacher Trust  Parents feel respected and supported by their child's teachers and are treated as partners in educating their children. (Element: Trust)	94% ▼1 since last survey	<ul><li>95% District 84: MS</li><li>93% NYC DOE: MS</li></ul>	

211 responses

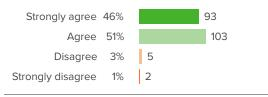




## **Additional Survey Questions**

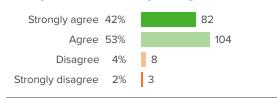
How did people respond? \_\_

# Q.1: My child's race, ethnicity, culture, or background is valued at this school.



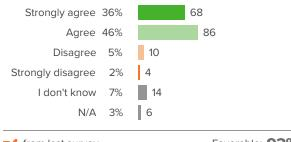
Favorable: 97%

#### Q.2: My child feels like they belong at this school.



Favorable: 94%

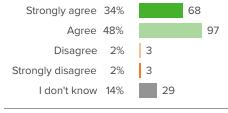
#### Q.3: At this school my child is safe.



▼1 from last survey

Favorable: 92%

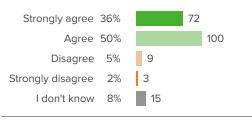
#### Q.4: This school is kept clean.



▲ 2 from last survey

Favorable: 96%

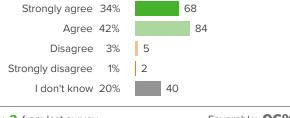
# Q.5: This school offers a wide enough variety of programs, classes, and activities to keep my child engaged in school.



3 from last survey

Favorable: **93%** 

# Q.6: School Safety Agents promote a safe and respectful environment at this school.



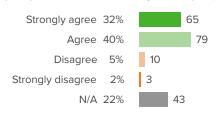
2 from last survey

Favorable: 96%



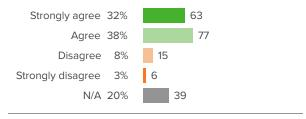


#### Q.7: I feel comfortable communicating with my child's Parent's association (PA), Parent Teacher Association (PTA), or School Leadership Team (SLT), etc.



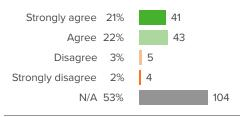
Favorable: 92%

#### Q.8: My child's school provides me information about transportation options (e.g. Metrocard and busing).



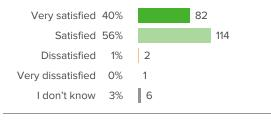
Favorable: 87%

#### Q.9: I am satisfied with my child's school bus transportation service this year.



Favorable: 90%

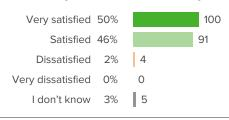
#### Q.10: How satisfied are you with the following? The response I get when I contact this school.



▲ 54 from last survey

Favorable: 98%

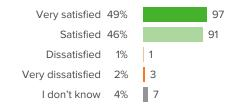
#### Q.11: How satisfied are you with the following? The education my child has received this year.



▲ 57 from last survey

Favorable: 98%

#### Q.12: How satisfied are you with the following? The overall quality of my child's teachers this year.



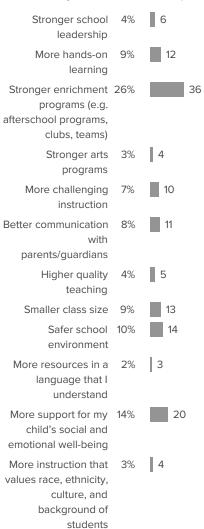
▲ 57 from last survey

Favorable: 98%

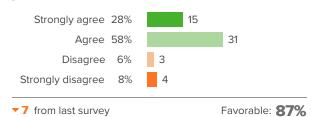




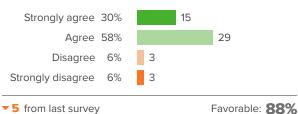
# Q.13: Which of the following improvements would you most like your school to make (Choose ONE)?



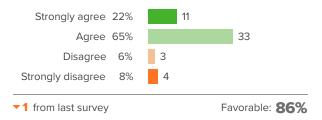
# Q.14: I am satisfied with the educational planning and Individualized Education Program (IEP) development process at this school.



# Q.15: This school works to achieve the goals on my child's Individualized Education Program (IEP).



# Q.16: This school offers a wide enough variety of activities and services (including related services and assistive and adaptive technologies where appropriate) to help improve life outcomes for my child.





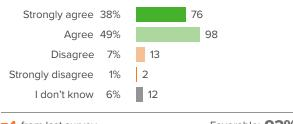


## **Inclusive Leadership**

Your average	Change	District Comparison		District 84: MS
95% 🔺 1	average:			
		City Wide Comparison	94%	NYC DOE: MS
211 responses	since last survey	average:		

How did people respond?

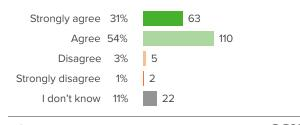
#### Q.1: The principal/school leader offers regular opportunities for parents/guardians to provide feedback.



1 from last survey

Favorable: 92%

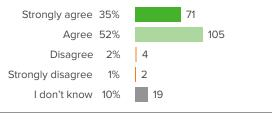
#### Q.2: The principal/school leader at this school...is strongly committed to sharing decision making with families.



▲ 3 from last survey

Favorable: 96%

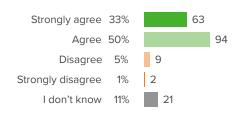
#### Q.3: The principal/school leader at this school...works to create a sense of community in the school.



▲ 0 from last survey

Favorable: 97%

#### Q.4: The principal/school leader at this school... promotes family and community involvement in the school.



▲ 1 from last survey

Favorable: 93%



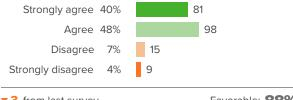


#### **Outreach to Parents**



How did people respond?

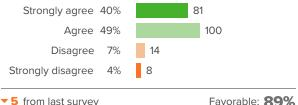
#### Q.1: School staff regularly communicate with me about how I can help my child learn.



**▼3** from last survey

Favorable: 88%

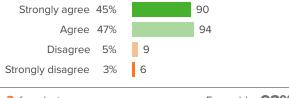
#### Q.2: Teachers work closely with me to meet my child's needs.



▼ 5 from last survey

Favorable: 89%

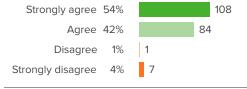
#### Q.3: I feel well-informed by the communications I receive from my child's school.



**▼3** from last survey

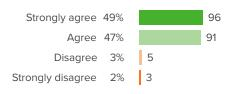
Favorable: 92%

#### Q.4: My child's school communicates with me in a language that I can understand.



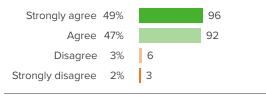
Favorable: 96%

#### Q.5: My child's school communicates with me in a way that I can understand.



Favorable: 96%

#### Q.6: I am greeted warmly when I call or visit the school.



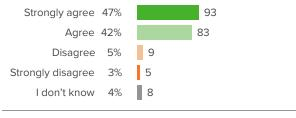
▼ 1 from last survey

Favorable: 95%





#### Q.7: My child's school will make me aware if there are any concerns about my child's social or emotional well-being.



Favorable: 93%



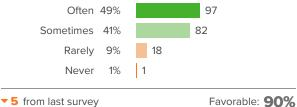


#### **Parent Involvement in School**

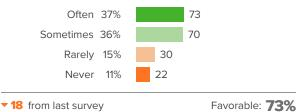


How did people respond?

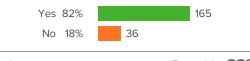
Q.1: Since the beginning of the school year, how often have you...communicated with your child's teacher about your child's performance?



Q.2: Since the beginning of the school year, how often have you...seen your child's projects, artwork, homework, tests, or quizzes?



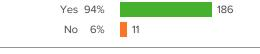
Q.3: During the school year, have you...attended a general school meeting or school event (virtually or inperson)?



8 from last survey

Favorable: 82%

Q.4: During the school year, have you...attended a regularly scheduled parent-teacher conference (virtually or in-person) with your child's teacher?



2 from last survey

Favorable: 94%



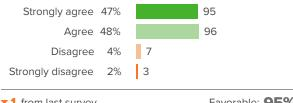


### **Parent-Principal Trust**

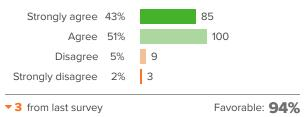
Your average Change District Comparison District 84: MS average: City Wide Comparison NYC DOE: MS average: since last survey 211 responses

How did people respond?

#### Q.1: I feel respected by my child's principal/school leader.



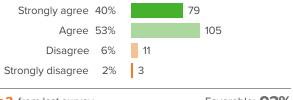
Q.2: I trust the principal/school leader at their word (to do what they say that they will do).



▼ 1 from last survey

Favorable: 95%

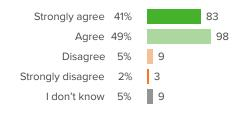
#### Q.3: The principal/school leader is an effective manager who makes the school run smoothly.



**▼3** from last survey

Favorable: 93%

#### Q.4: The principal/school leader at this school works hard to build trusting relationships with parents/guardians like me.



▲ 1 from last survey

Favorable: 94%



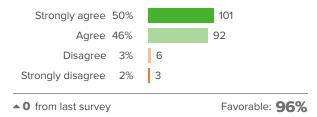


#### **Parent-Teacher Trust**

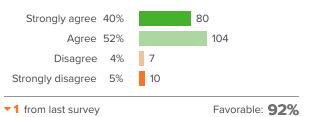
Your average Change 95% District 84: MS District Comparison average: City Wide Comparison 93% NYC DOE: MS average: since last survey 211 responses

How did people respond?

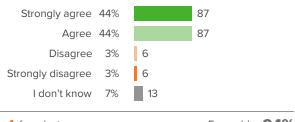
#### Q.1: I feel respected by my child's teachers.



Q.2: Staff at this school work hard to build trusting relationships with parents/guardians like me.



Q.3: My child's teachers treat me as a partner in educating my child.



▼1 from last survey

Favorable: 94%